

रामलाल आनंद कॉलेज

दिल्ली विश्वविद्यालय बेनिटो हुआरेज़ रोड, नई दिल्ली-110021 (इंडिया)

Ram Lal Anand College

University of Delhi Benito Juarez Road, New Delhi-110021 (India) Tel. No. : 011-24112557 Fax : 24112151 E-mail : rlac.du@gmail.com rlac.bjr.du@gov.in Website : www.rlacollege.edu.in

26-08-2022

COURSERA FOR CAMPUS <u>NOTICE</u>

Coursera envisions a world where anyone, anywhere has the power to transform their lives through learning. It partners with more than 200 leading universities and companies to bring flexible, affordable, job-relevant online learning to individuals and organizations worldwide.

Coursera has provided 500 licenses to Ram Lal Anand College, University of Delhi. All faculty members and students are invited to make the best use of these licenses and register themselves using this link: <u>https://www.coursera.org/programs/ram-lal-anand-colleg-on-coursera-usokl</u>

Advantages of enrolling to Coursera courses:

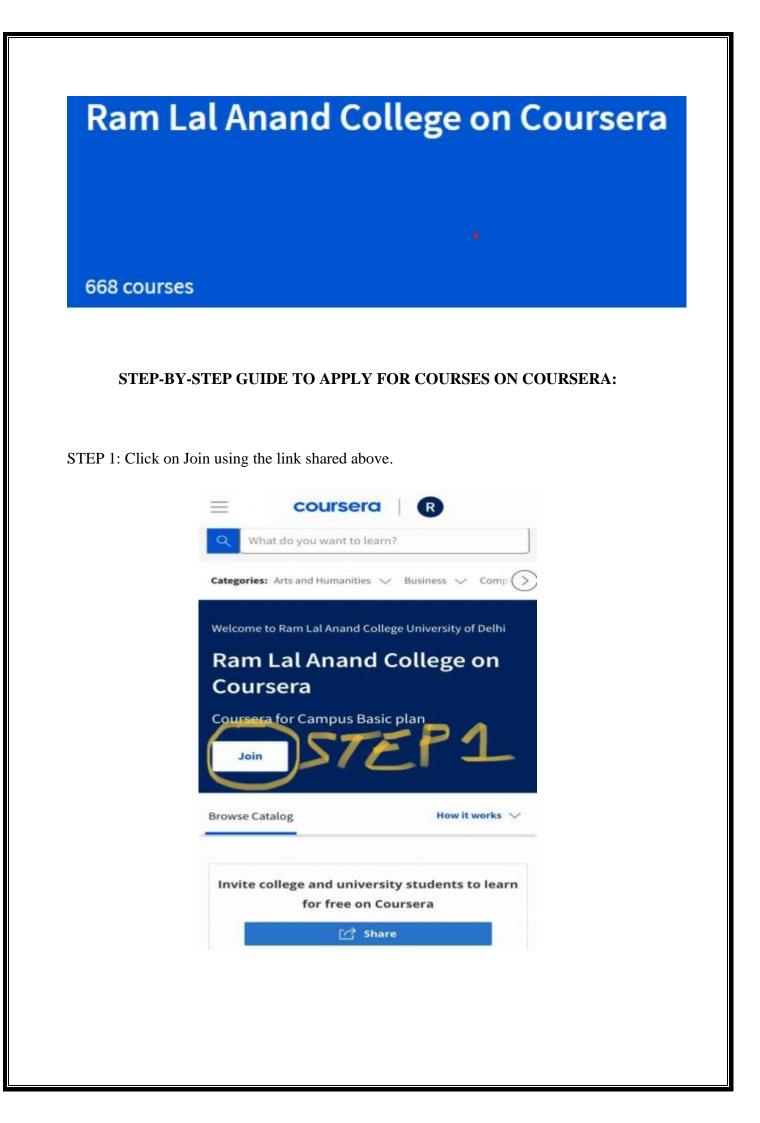
- 1. Access top-quality learning: Learn from 250+ leading universities and companies using evidence-based online teaching and learning strategies.
- 2. Learn on your schedule: The great news is you can learn from these top institutions at your own pace, from anywhere. Their mobile app makes it easy to download videos so you can learn on the go.
- 3. Gain new career skills: Build new skills by applying what you learn with courses, certificates, and degrees that help you pursue any career goal.

The Step-by-step guide to register for the courses from various disciplines on Coursera is attached below.

You can utilize your leisure/free time productively and start learning. In case there is any issue in registration for any course or any other query regarding course selection, you may contact the undersigned on the e-mail ID (garishma.commerce@rla.du.ac.in).

Ms. Garishma Gulyani (Coursera Coordinator)

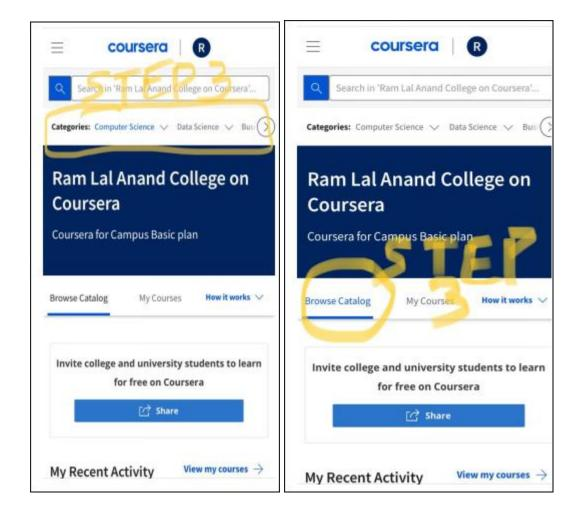
Prof. Rakesh Kumar Gupta (Principal) Principal Ram Lal Anand College (University of Delhi) Benito Juarez Road, New Delhi - 110021



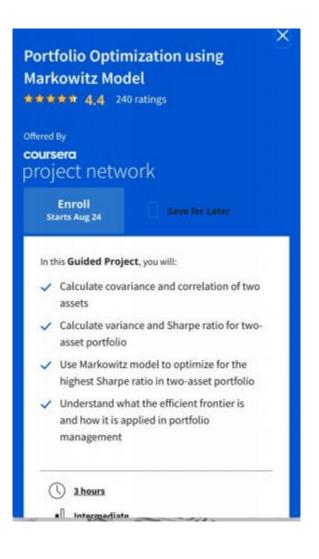
STEP 2: Sign up using the official email id of RLA only (ending with rla.du.ac.in)

teg		
ł	ULL NAME	
	Full name	
I	MAIL	
	Email	
1	ASSWORD (Between 8 and 72 characters)	
	Password	
	Join for Free	
	By signing up to create an account I accept Coursera's Terms of Use [2] and Privacy Policy [2].	
	This site is protected by reCAPTCHA Enterprise and the Google Privacy Policy and Terms of Service apply.	
	Having trouble logging in?	

STEP 3: Click on Browse Catalog or Scroll through categories to select the course of your choice.



STEP 4: Once you have selected the course of your choice from the list in Step 3 then go through its learning outcomes, time duration etc. and finally click on Enroll. An example is attached:



HAPPY LEARNING!